

RESEARCH ARTICLE

A survey on the dissemination and usage of research data management and related tools in German engineering sciences

Tobias Hamann (b) 1
Amelie Metzmacher (b) 1
Patrick Mund (b) 1
Marcos Alexandre Galdino (b) 1
Anas Abdelrazeq (b) 1
Robert Schmitt (b) 1, 2

- 1. Laboratory for Machine Tools and Production Engineering (WZL) | Chair of Production Metrology and Quality Management & Institute for Information Management in Mechanical Engineering (Prof. Robert Schmitt), RWTH Aachen University, Aachen.
- 2. Fraunhofer Institute for Production Technology (IPT), Aachen.



Date Submitted:

2023-01-01

Licenses:

This article is licensed under: @()

Keywords:

Research data management, RDM, Survey, Dissemination, Usage of Research Data Management

Data availability:

Data can be found here:

https://doi.org/10.5281/ze nodo.7645548

Software availability:

Software can be found here: https://doi.org/10.5281/ze nodo.7645548

Corresponding Author:

Tobias Hamann

t.hamann@wzl-mq.rwth-aachen.de

Abstract. As the amount of collected and analysed data increases, a need for data management arises to ensure its usability. This also applies in research. This challenge can be addressed by Research Data Management (RDM), which brings clear focus on the reusability of data. To understand the status quo of the application of research data management in engineering sciences in Germany, as well as possible challenges and improvement chances, a survey was conducted over the last quartal of 2020. Over 168 (n=168) researchers from the engineering sciences in Germany provided their view via a questionnaire that contains 216 question items. The results give intel on the interviewees knowledge and perceived relevance of research data management in their daily research activities. For instance, the application of research data management related tasks, data sharing with third parties, usage of different tools, and the involvement of different file formats were part of the survey. The survey closed with questions regarding RDM specifications, support structures, and questions on reasons that could prevent researchers from adapting sustainable RDM. This paper presents the results of the study, providing an overview over the current RDM in engineering and pointing out possible measures and strategies to foster it, namely the integration of guidance and education for research data management. Along the paper, we publish the collected data set to enable further analysis and reuse (e.g. for extended statistical analysis).

1 Introduction

- 2 As the amount of data has been growing for years [1]–[3], the effort required to manage this
- data increases. Adding to the shear amount of data, the requirements of data processing and
- 4 data reuse further raise the effort in data management. Especially in the context of engineering

- 5 and industry 4.0, data has to be managed to facilitate the application of related methods as, for
- 6 example, machine learning [4], [5].
- 7 This is not only relevant for data in the context of industry but also the related research performed
- in engineering sciences. The interest in data collected or generated in the context such research
- 9 projects is raising as well [6]. Data can be reused to enhance the own research or validate existing
- 10 results. Therefore, research data management (RDM) is becoming more and more important in
- many research areas, including engineering. As a result, research data management has been and
- is currently being introduced to engineering researchers. To facilitate this process, the current
- progress as well as requirements have to be scouted.
- 14 The question arises, what the current status of research data management among researchers in
- 15 engineering sciences is. When this question is answered, it becomes clearer, in which contexts
- 16 RDM is already applied successfully and in which areas more support is needed. Conclusions
- 17 can then be drawn, which reasons stand against the application of RDM and how RDM can be
- improved to better fit the needs and demands of reseachers.
- 19 To get a glimpse on the status quo of research data management in engineering sciences, an
- 20 explorative survey has been deployed, which asked researchers about the use of RDM in the
- 21 context of their activities. The survey could sketch out the status of RDM in engineering. Key
- 22 findings are the knowledge and usage of RDM tools and support structures as well as possible
- 23 reasons for researchers to not integrate or apply RDM in their research.
- 24 To establish a framework delineating the terms of RDM, it is imperative to commence with a pre-
- 25 cise definition of RDM. "Research data management encompasses the processes of transforming,
- selecting and storing research data with the common goal of keeping it accessible, reusable and
- 27 verifiable in the long term and independent of individuals" [7] while research data is "(digital)
- data generated during scientific activity (e.g. through measurements, surveys, source work)" [8].
- 29 Furthermore, the context of this survey shall be clarified. Within the framework of the NFDI4Ing
- 30 consortium founded in 2017, the use and management of research data is to be disseminated and
- 31 improved. In order to achieve the required improvement, so-called archetypes and community
- 32 clusters were used to categorise the research landscape in engineering. The archetypes cover
- 33 common fields of research methodologies (e.g. working with experimental or field data, using
- 34 code or working with material samples). A researcher can relate to more than one archetype in a
- 35 fluent way. Meanwhile the community clusters separate the researchers thematically into the five
- 36 DFG classifications of the engineering sciences that were valid when NFDI4Ing was founded
- 37 [9]. These community clusters include "Mechanical and industrial engineering", "Thermal
- engineering and process engineering", "Materials science and engineering", "Computer science,
- 39 systems and electrical engineering" and "Construction engineering and architecture" [10].
- This survey was prepared and conducted within the NFDI4Ing's Archetype Frank. Franks
- 41 methodology revolves around the concept of many participants (either as researchers or observed
- 42 individuals) both human and artificial [9]. Potential users have a background that "is mostly
- informed by production engineering, industrial engineering, ergonomics, business engineering,
- 44 product design and mechanical design, automation engineering, process engineering, civil
- 45 engineering and transportation science." [9]. While the aims of Frank focus on the usability

- of RDM, retraceability and linking of knowledge as well as the reduction of collaboration
- 47 efforts, the overarching main goal of Archetype Frank is to increase the acceptance of research
- 48 data management among potential users. To achieve this, the applicability of RDM should be
- 49 enhanced and meet the needs of researchers. To identify such needs, it is necessary to conduct
- 50 interviews, surveys and other methods among a broad cross-section of researchers that identify
- with archetype Frank or work in appropriate environments [9]. In addition, Archetype Frank has
- a strong overlap with production engineering and mechanical engineering as stated above, which
- a strong overlap with production engineering and international engineering as stated above, which
- leads to a partial representation of the NFDI4Ing's CC41 "Mechanical and industrial engineering
- 54 (CC41)" [9] as well.
- 55 While there are some publications on the status quo of RDM in general, there is not yet a survey
- on RDM in engineering sciences with a broad approach in Germany. Therefore, this survey
- 57 aims to penetrate the circle of potential users of RDM in the context of engineering, specifically
- 58 archetype Frank in an explorative manner. The survey is intended to give TA Frank an overview
- of the status quo and to enable it to ask more specific questions, for example in interviews or
- 60 further surveys.
- 61 Following this introduction, the next chapters focus firstly on the "Related work" before the
- 62 "Methodology" used as well as the "Results" are presented. The paper closes with a "Discussion"
- and a "Summary and Outlook". Extended statements of the interviewees can be found in the
- 64 "Appendix".

65 2 Related work

- 66 To screen the papers addressing similar questions on the status quo of RDM, a literature review
- has been performed. This literature review aims to get an overview over similar approaches in
- 68 the context of RDM. While the focus is set on engineering, other disciplines are also considered
- 69 whether they offer a adequate perspective on the topic of this paper.

70 2.1 Procedure of the literature review

- 71 The literature review was performed on the platforms ScienceDirect, Web of Science and IEEE
- 72 Xplore. The review was last updated in November 2023. Only results newer than the original
- FAIR Principles [11] were considered relevant, causing results to not date back further than 2016.
- 74 To perform the review, a search string was compiled based on the terms shown in table 1.

	AND		AND	
OR survey analys audit check inquir	S	research data management	OR	engineering

Table 1: Inclusion criteria for the literature review

- 75 The combination of these terms formed the inclusion criteria for literature to be considered,
- 76 resulting in the following compiled search string:

- 77 ("survey" OR "analysis" OR "audit" OR "check" OR "inquiry" OR "study")
- 78 AND ("research data management")
- 79 AND ("engineering"))
- The resulting search string was used in three search engines listed in table 2. The results of the
- search engines were then filtered as far as possible (see table 2. Afterwards, the resulting papers
- were exported in the .ris format along with their abstracts.

Search Engine	Last Searched	Filters Used	Results
ScienceDirect	08.11.2023	Year: 2016 or newer	164
Web of Science	08.11.2023	Year: 2016 or newer	53
IEEE Xplore	08.11.2023	Year: 2016 or newer	6
		Sum:	223

Table 2: Used search engines, filters and results for the literature review

- The .ris files were imported to the PICO Portal to screen the collected papers for their relevance based on their abstracts. For this screening, certain exclusion criteria were formulated. These are listed in table 3. Any papers matching the exclusion criteria as well as any duplicates were
- 86 removed from the review process.

Criteria Number	Exclusion Criteria
1.	Not related to research data management
2.	Not a survey or interview or similar data collection
3.	Not related to engineering sciences
4.	Not containing information on the current status of RDM usage/application

Table 3: Exclusion criteria for the literature review

- The resulting 23 papers were then screened a second time but based on their full texts. It has to
- 88 be mentioned, that the full text of the Todorova et al. about "Comparative Findings from Data
- 89 Literacy Survey in Three Bulgarian Universities" [12] was not accessible at the writing of this
- 90 paper and is therefore not included here. Lastly, six papers chosen by the full text review.
- 91 The excluded papers either did not contain any information about the current status on RDM or
- 92 were not focused on the actual application of RDM amongst researchers. For example, while the
- 93 status of RDM might have been discussed in a paper, the focus was set on the librarians point.
- 94 Other reasons for exclusion was the focus on strategic application of research data management
- 95 on an institutional level rather than on the researchers work, the description or evaluation of an
- 96 existing tool or service, and vision papers with no relevant data for this paper to build upon. The
- 97 included papers are presented below to give the following overview on the state of the art.
- 98 In addition to the systematic literature review, other sources of literature have been considered as
- 99 well. For instance, the journals ing.grid and BausteineFDM have been consulted to also identify
- papers that are relevant but are not listed in the aforementioned platforms. Also, Zenodo as
- an catch-all repository has been consulted. An informal literature review search was added to
- also find literature that is not listed in ScienceDirect, Web of Science, IEEE Xplore, ing.grid,
- 103 BausteineFDM or Zenodo.

- ing.grid is effectively active since the beginning of 2023 and is therefore not listed in ScienceDirect, Web of Science or IEEE Xplore. Nonetheless, as it is a journal specifically for RDM in engineering sciences it is considered relevant for this paper [13]. Additionally, the articles cited in this paper are preprint articles. While BausteineFDM is active since 2018, it is not listed in ScienceDirect, Web of Science or IEEE Xplore. Still, as it is a German journal particularly
- BausteineFDM contained one more paper relevant in this context while in ing.grid's preprint server, two additional papers could be found. These three papers are also included in this review.

focused on research data management it is searched for relevant papers [14].

Eventually, Zenodo was reviewed. Zenodo is an catch-all repository for open source, open access and open data [15]. As it is frequently used by RDM specialists, it contains 873,127 results for "research data management" as search term (as of 20.12.2023) [16]. With the aforementioned search strings a total of 29 results could be found. These have been screened as well by full text analysis, providing three additional relevant publications. Therefore, a total of 13 publications are considered for the state of the art in this paper. The findings of those papers are presented below.

119 2.2 Results of the literature review

- 120 Björnmalm et al. conducted a survey on institutional level on which 21 universities of science and technology united within CESAER participated. They see the challenges of RDM in the lack 121 of "specific instructions (or links to relevant guidelines)" [17] of RDM policies and "support at a 122 faculty level" [17] as well as in the lack of "lack of trainers in RDM practices" [17]. Additionally, 123 it is concluded that there are on the one hand too many generic RDM tools but on the other hand vet 124 too few specific ones. Lastly, the missing "incentives for researchers that reward and incentivise 125 implementation of RDM practices into everyday workflow" [17] are criticised. One of the 126 many recommendations they draw from their survey are the introduction of discipline-specific 127 workflows, that "should provide information tailored to science and technology disciplines, 128 e.g. data infrastructures available for the different types of data produced, different tools for 129 documentation, implications of producing data following the FAIR principles, and when and 130 how to publish their research data. In essence, help researchers make better sense of high-level 131 (university-wide) requirements" [17]. Another recommendation based on the findings is, to 132 utilise "solutions with open APIs to facilitate the integration of relevant tools and software and 133 to safeguard long-term function" [17]. 134
- A presentation of Costanzo et al. on IASSIST 2023 contained the results of two surveys from 135 2019 and 2022. The focus was laid on the application of the "Tri-Agency RDM Policy" [18], that 136 states" to support Canadian research excellence by promoting sound RDM and data stewardship 137 practices" [18]. Main institutions representing the "Tri-Agency RDM Policy" are the Canadian 138 Institutes of Health Research (CIHR), the Natural Sciences and Engineering Research Council 139 of Canada (NSERC), and the Social Sciences and Humanities Research Council of Canada 140 (SSHRC) [18]. Main barriers for the proper application of RDM are the "lack of resources (time, budget, personnel etc.) [.] Lack of institutional understanding and awareness of the Tri-Agency 142 expectations [and] lack of availability of support materials" [18]. 143
- Austin et al. review ten engineering research projects that were conducted as Open Research Data

159

160

161

162

163

164

165

166 167

168

170

179

180

181

182

183 184

185

186

187

pilots at the start of the Horizon 2020 research programme. While the paper does not consider 145 the broad mass of research projects but puts a focus on avantgarde projects that specifically aim 146 for the application of RDM, the findings for engineering sciences still offer a value for this paper. 147 For instance, the "need to demonstrate to researchers the value of data management" [19] is 148 clearly stated to point out the need for a change in research culture. Furthermore, more than 149 half of the involved partners in the projects rejected data sharing. Another challenge named by 150 Austin et al. is the effort of RDM, as "data gathering tasks will remain a significant burden [...] 151 until [...] data technologies (i.e. interoperability standards) required for seamless data exchange 152 and aggregation" [19] have been developed. While possible solutions are also discussed, the 153 presented challenges in the presented projects can be expected to occur in most research projects 154 in engineering sciences. 155

Wilms et al. present "a quantitative study of the factors affecting researcher's intention to comply 156 with guidelines on handling research data" [20]. A total of 111 researchers from the discipline of information systems in Germany responded to the survey. While the information systems is 158 a part of the IT sciences, it is still considered technical enough to be considered for this paper. They point out, that the "overall acceptance of RDM policies is low" [20], that "90 % of the participants indicate that they do not use institutional or national standards" [20] for research data management and that "a large part of respondents claimed not to practise RDM" [20]. The "requirement to comply with possible guidelines is clearly not sufficient to convince researchers to change their current inadequate data management strategies" [20]. Possible reasons for this are also discussed. Uncertainty is listed as one possible explanation, as it results from the fear of losing control over the own data on the one hand, on the other hand, "uncertainty can prevent people from choosing an option even if they evaluate it as more beneficial" [20]. Another reason for the lack of RDM usage is descibed as the "perceived increased workload" [20]. A possible solution depicted is the provision of technologies to support RDM and "convince them that no 169 additional technical effort is required" [20].

In 2021, Polona Vilar and Vlasta Zabukovec conducted an online survey on research data 171 management in Slovenian science, including engineering sciences [21]. They differentiate 172 between the perception and the behaviour of researcher, to point out groups of researchers based 173 on their discipline. They state, that researchers from the engineering sciences perceive RDM as 174 unproblematic and are rather convinced by it. In terms of behaviour, engineering researchers 175 show a considerable spread in their answers. Some do not utilise metadata and follow no file-176 naming conventions/standards, while others often use file-naming conventions/standards along 177 with version-control systems and are experienced with public-domain data. 178

A similar survey has been conducted in Iceland by Palsdottir in 2017. Out of the 139 respondents, about 39% originated from sciences, containing engineering sciences [22]. It was found, that "the researchers had limited knowledge about the procedures of data management and data management it is not a normal practice in their research work" [22] and "that there is an urgent need to increase the researcher's knowledge and understanding of the importance of data management [...], as well as to provide them with the resources and training that enables them to make effective and productive use of data management methods" [22]. It is concluded that information specialists are needed to assist in the design of RDM services to support researchers in their data management [22].

ing.grid, 2024 6

From March to May of 2020, Israel et al. "conducted an online survey among research physicists 188 in Germany [...] to determine the status of their RDM and the resulting agenda for an NFDI 189 consortium" [23]. While the focus of this survey lies on physicists, it has a very similar scope 190 to this papers goal in performing a broad survey on the status quo of RDM. 237 complete 191 answers from universities all over Germany could be collected via the survey. This survey was 192 also conducted in the context of the German National Research Data Infrastructure (Nationale 193 Forschungsdateninfrastruktur, NFDI) initiative. Their findings point out that "research activities 194 is not as seamlessly digitized" [23], for instance instead of electronic laboratory notebooks 195 (ELNs), paper laboratory notebooks are still being used. The main challenges of RDM are stated 196 as the "complexity in data structures and formats (69% approval), the large number of tools and 197 methods (61% approval), complexity of documentation (59% approval), and confusion about 198 underdeveloped metadata standards (50% approval)" [23]. Their most important conclusion in 199 the context of this paper is the following: "The 2020 survey on RDM in physics has shown that 200 making data FAIR needs to start at the foundational level of terminology, file formats and, most 201 importantly, awareness." [23]. Physics sciences in Germany do "not live up to the standards of 202 RDM best practices" [23]. 203

204 Ortloff et al. [24] sketch a vastly different view, pointing out that the "interviewed partners are aware of the Open Access requirements and the FAIR principles" [24] and that "most of the 205 partners are strongly aware of the benefits provided by extended data usage and the respective 206 demands" [24]. ". While they conclude that "there are concerns regarding IP protection and 207 data security" they also point out that "establishing proper templates, guidelines, and training for 208 209 data collection, analysis, and sharing" can improve RDM practices. A cultural shift is seen as urgently needed many of the interviewed organisations [24]. These conclusions are drawn from 210 a "spotlight investigation" [24] based on expert interviews. Therefore the representation of a 211 wide range of researcher from engineering sciences is not granted. 212

When taking a look at life sciences and engineering in the universities in Egypt, Jordan, and Saudi Arabia, Elsayed and Saleh [25] found, that "that data management planning is still a new concept to most researchers" [26] as reviewed by Kaari. The generally "positive attitude toward data sharing" [26] did not cause a "a widespread practice" [26] of RDM and that "more training and institutional support is needed" [26].

A presentation by Melissa Cheung at IASSIST May 2021 points out restrictions on data sharing in engineering. Again, the concern about "intellectual property rights (24,4%)" [27] is listed as very important, second to the "Need to publish before sharing (50,2%)" [27].

Chawinga et al. present a different view on the topic. Their literature review describes motivational factors as well as challenges listed in 105 papers. While the motivational factors shall not be discussed here, the challenges of RDM need to be taken into consideration although the focus of Chawinga et al. is set on the funding and institutional side of RDM, they still point out, that 92,4% of papers list the data sharing skills as an issue for RDM [28].

Wuchner et al. present a case study, which again is no broadly spread survey. Still, there are findings specifically relevant for engineering sciences. They point out the lack of clearly defined or even standardised processes. Additionally it is stated, that "for the researcher, obtaining the project partner's consent for publication was the biggest hurdle" [29], reinforcing the statement

tasks, assistance is needed, for example, in the case study "the researcher needed assistance in the 231 publication process, especially since it was his first" [29]. It is concluded, that there is a "need 232 for experts to assist researchers with data publications and overall research data management" 233 [29], last but not least because "data publications – especially FAIR ones – are a major challenge 234 for researchers" [29]. 235 While their paper is set in neuroimaging, Borghi and Van Gulick point out the current challenges 236 of RDM in their field. They figure, that the researchers "ubiquity indicates that there is not an 237 optimal amount of communication about the importance of RDM even within individual research 238 groups or projects" [30]. Additionally, they point out limitations of RDM and reasons against 239 data sharing. Limiting factors are "the amount of time it takes [... with at least] 69,60%[, a] lack 240 of best practices [... with at least] 43,20%[, the] lack of incentives [... with at least] 32,18% [and 241 the] lack of knowledge/training [... with at least] 32,80%" [30]. The main reason against data 242

of Ortloff et al. [24] about concerns regarding IP protection. If researchers are introduced to new

sharing is the fear of use of not vet analysed/sensitive data, with 50.43% respectively 30.43%. 243 While the presented literature does not fully match the scope of this paper, the findings presented 244 above might also be relevant and applicable for engineering sciences as discussed in chapter 5. 245 All publications presented either include RDM in engineering in a broader (e.g. nation wide) 246 survey like [21] and [22]. The focus on RDM in Germany can only be found in related fields 247 like IT sciences [20] or physics [23]. Other publications refer to certain use cases or projects like 248 [19]. None of the literature found for this paper contain direct information on the status quo of 249 RDM in engineering. 250

251 3 Methodology

- This chapter introduces the methodology of the conducted survey. Firstly, the interviewees and the approach are discussed, followed by the surveys structure and the categories of questions
- contained. As a result both the interviewees and the questions are clarified before the results are
- discussed in chapter 4.
- 256 The survey was implemented within the online tool soscisurvey.de. A link to the survey was
- 257 sent to the consortia named above. The results have been collected within soscisurvey and were
- 258 then exported to .csv files for further analysis in python. The python packages used are Pandas,
- Numpy, csv, Matplotlib and Seaborn. Jupyter Notebooks were used to describe the code and
- document its functionality. The code generated images of which the most important ones were
- 261 chosen and recreated in PowerPoint to give them an appropriate finish.

262 3.1 Interviewees and Approach

- The survey itself took place from October to December 2020. 168 researchers were interviewed,
- most of which are employed as research assistant seeking a doctoral degree (64,2%) as shown in
- 265 figure 1.
- The surveyed researchers have been chosen within the focus of NFDI4Ing Archetype Frank
- 267 being composed of members of the "Scientific Society for Production Engineering" ("Wis-
- senschaftliche Gesellschaft für Produktionstechnik", in short WGP), the "Scientific Society

ing.grid, 2024

270

272

273

276

277

278

279

280

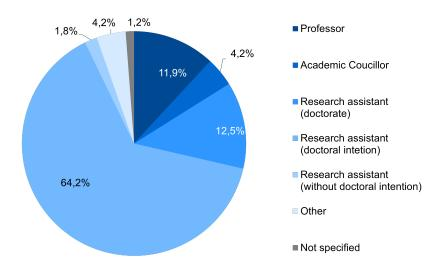


Figure 1: Occupation of the surveys participants

for Product Development" ("Wissenschaftliche Gesellschaft für Produktentwicklung", in short WiGeP) and researchers from the RWTH Aachen Cluster of Excellence "Internet of Production" (IoP) as well as members of the "Fraunhofer-Verbund Produktion". These consortia stand for "Cutting-edge research [...] in the area of basic research as well as applied and industrial research" [31] with a "close collaboration with economy and science" [32] as well as a strong focus on "application-oriented research" [33]. The IoP states a "balanced composition of participating researchers from five faculties at RWTH Aachen University and six non-university research institutions" on their website [34].

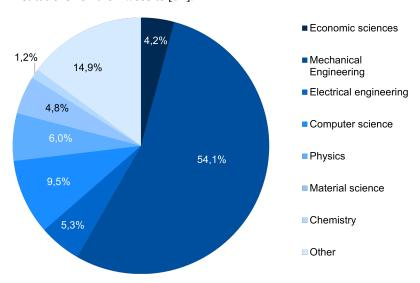


Figure 2: Subject area of the surveyed participants

All of the listed organisations are focused on engineering, particularly in mechanical engineering and production technology. However mechanical engineering often involves interdisciplinary approaches. Thus, plenty of subject areas are represented within the interviewees. As a result, the survey represents not only Archetype Frank but also gives insights into Community Cluster 41.

286

287

288

289

290

291

292

293

295

Figure 2 depicts the subject areas of the interviewees. More than half of the surveyed researchers are from the subject area of mechanical engineering. The other half is a wide mix of different subject areas. While some more are in the scope of mechanical engineering and production technology than others, all of them are researching within the context of production technology.

3.2 Survey Structure and Questions

The survey consists of 216 question items, starting with a demographic inquiry of the respondents' data to validate the fit of the respondents (age, position, employment etc.). This is followed by a general, exploratory self-assessment of the respondents, which contains three introductory questions to the overall usage and knowledge of RDM amongst the interviewees. Interviewees were questioned if they are aware of the FAIR principles [11] for research data, if they (or a third party, if applicable) create a data management plan at the beginning of a new research project and if they base their research on the data life cycle.

The self-assessment is followed by detailed questions of how research projects are planned, carried out and archived along the data life cycle as proposed by forschungsdaten.info [35] (see figure 3).

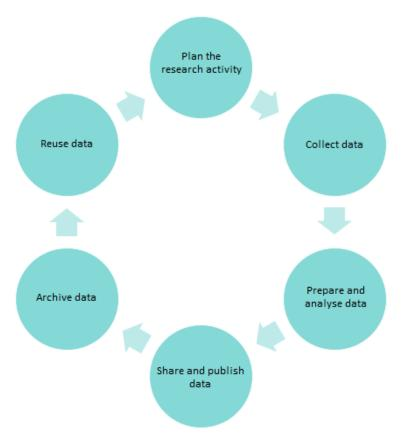


Figure 3: Data life cycle as proposed by forschungsdaten.info (cf. [35])

The question categories of the survey and the corresponding numbers of questions contained can be found in table 4. Free text answers are included within the numbers of questions stated in the table.

ing.grid, 2024

Category	Number of questions
Demographic data	7
Explorative question	15
General RDM questions (FAIR, DMP, DLC)	3
Data life cycle	27
Tools	116
File formats	39
Specifications and support structures	8
Acceptance aspects (free text)	1

Table 4: Summary of the topics and their corresponding number of question items within the survey

With regard to the procedure in engineering research projects, tools for various applications were named, and the respondents were asked to indicate the extent, based on a likert scale, to which they were familiar with the respective tool [36]. Similarly, respondents were asked about file formats that are used in their research. In total, the interviewees have been asked about 92 tools and 31 file formats and could supplement their answers by free text fields to add additional tools and file formats not listed in the survey. The complete list of tools and file formats are published and can be found in the second column of the "Engineering_RDM_Survey_Variables.csv" file in rows 113 to 288 (see corresponding dataset). The survey ends with a set of questions about specifications, guidelines and support structures for the research data management process, regarding their availability and usage.

The questionnaire comprised questions in accordance to the category order presented in table 4. 309 The goal of the order is to first record the environment in which the respondents find themselves 310 and then briefly outline the rough state of knowledge of the respondents in the context of research 311 data management. This is followed by specific questions about the data handling (along the data 312 life cycle), the tools used or known and file formats. Afterwards the questionnaire is rounded off 313 by the question about the support available to the respondents. The opportunity to add further 314 comments via free text is given to the respondents. Such free text fields can also be found in 315 other sections of the survey, for example to add tools that were not asked for or to add other 316 information. 317

318 4 Results

299

300

301

302

303

304

305

306

307

308

322

After validating the fit of the respondents background in terms of discipline and employment, the actual evaluation of the survey results follows. This chapter is based on the structure of the survey mentioned in chapter 3.2 and is subdivided accordingly.

4.1 RDM Knowledge and Perceived Relevance of RDM

The first set of non-demographic questions aims at providing a rough assessment of the respondents knowledge on research data management in general. Regarding research data handling, more than half of the respondents stated that their knowledge was moderate or lower. Only 42.3% stated that they had a high or very high level of knowledge regarding the handling of research data (see figure 4).

ing.grid, 2024

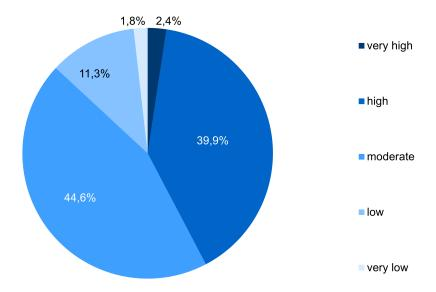


Figure 4: Self-assessed RDM knowledge of the participants

At the same time, over 57% of respondents rate RDM as important or very important. Only about 15% perceive RDM as unimportant or completely unimportant (see figure 5).

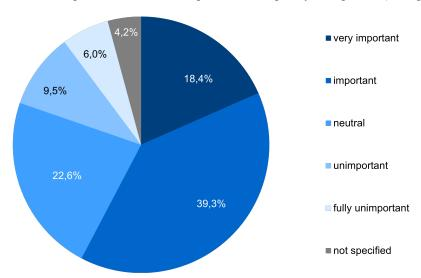


Figure 5: Perceived relevance of RDM among the participants

330

331

332

333334

335

336

When comparing those two statements above, there seems to be a gap between the group of researchers with (very) high RDM knowledge and a (very) high perceived importance of RDM. There are 14.7% less researchers who have a RDM-knowledge specified as high or above than there are researchers who perceive RDM as at least important. This leads to the first conclusion of this paper, that there is a gap in knowledge of researchers. Additionally, missing knowledge may also lead researchers into perceiving RDM less important, potentially widening the gap.

1. There is a need for RDM knowledge among researchers in the engineering sciences, specifically for researchers of the Archetype Frank respectively amongst researchers in the field of mechanical engineering and production technology (CC41).

342

343 344

345

346347

To better understand the relevance and reliability of the self-accessed RDM knowledge, the following question was asked: "Have you ever heard of the FAIR principles (Findable, Accessible, Interoperable, Reusable) [11] for research data?". The responses are shown below in figure 6.

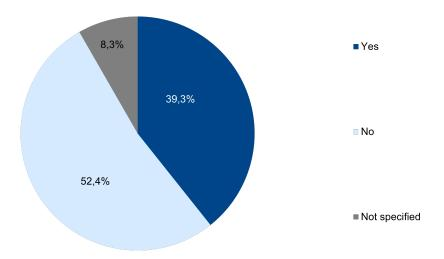


Figure 6: Percentages of interviewees, how have ever heard of the FAIR principles, see [11]

The survey also asked for the usage of the Code of Conduct of the "Guidelines for Safeguarding Good Research Practice" published by the DFG [37]. These have already been applied several times by almost three quarters of all respondents (see figure 7), however this does not lead to a consistently high level of knowledge regarding research data management. The correlation coefficient between these factors is 29,5%, which does indicate a mild correlation. Generally speaking, the correlation coefficient measures how close two values are linearly dependant [38]. As the correlation coefficient is positive, this indicates an increase in RDM-related knowledge when a person regularly uses the DFG guidelines. This effect can also be seen in figure 7.

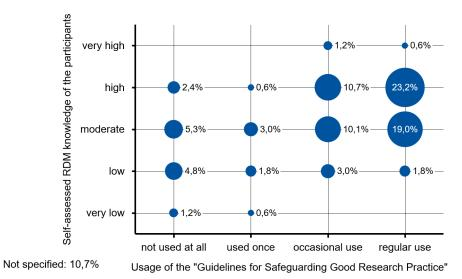


Figure 7: Perceived relevance of RDM among the participants in dependency of the usage of the Code of Conduct of the "Guidelines for Safeguarding Good Research Practice" by DFG

A similar effect, can be seen between the perceived relevance of RDM in the interviewees own dissertations and the knowledge about RDM (see figure 8). Here, the correlation coefficient amounts to 33,1%, indicating a mild positive correlation, meaning that the more important RDM is perceived in context of the one's own dissertation, the more one knows about RDM [38].

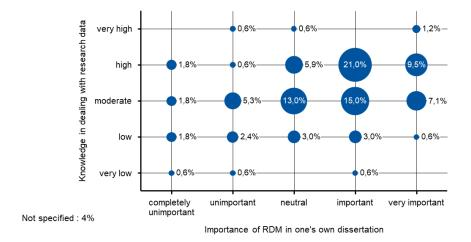


Figure 8: Perceived relevance of RDM among the participants in dependency of the perceived relevance of RDM in the researchers own dissertation

352 4.2 Application of RDM Related Tasks

While 58% (see figure 8) claim to find RDM important in their own dissertation, the self-assessed knowledge amongst the interviewees is mostly moderate to very low. Moreover, the claim of regular use of the "Guidelines for Safeguarding Good Research Practice" is questioned by the answers of the interviewees in the later questions of the survey. For example: The Guidelines state, that "Researchers decide autonomously [...] whether, how and where to disseminate their results." This includes the process of determining copyrights and the control of access, which is especially important when handling data that is not shared due to reasons such as secrecy or of patent applications. In that case, a decision has to be made to control the access to only those who are allowed to access such data. However, less than 10% of the interviewees regularly determine copyrights, control access or share their data (see figure 9).

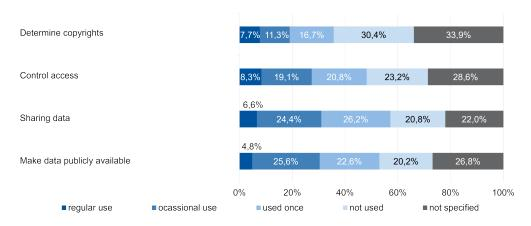


Figure 9: Data life cycle: Activities from the sharing phase

371372

374

375

377

381 382

383

Even less make their data publicly available (<5%). To set this into perspective, 44,6% of the surveyed researchers claimed to regularly use the DFG's "Guidelines for Safeguarding Good Research Practice" [37]. In other words, only about one in nine researchers who regularly use this guideline "make all results available as part of scientific/academic discourse", although research data should be included "where possible and reasonable" [37] as proposed by the DFG.

Similar low rates of regular application of research data management tasks can be observed throughout various steps of the data life cycle. This indicates the following conclusion:

2. While the use of Guidelines like the "Guidelines for Safeguarding Good Research Practice" tend to improve the self assessed RDM knowledge among the interviewees (see figure 7), it does not necessarily imply the application of RDM connected tasks.

The only step of the data life cycle (see figure 3) that has a high rate of regularly performed tasks is the "prepare and analyse data" phase, as shown in figure 10. The highest rated task is "Interpret data", which scores a 38,1% regular application rate. An additional 36,3% occasional application rate is adding up to 74.4% of the researchers who at least occasionally interpret their data on their own. Taking into consideration that 16,1% of the interviewees are professors or academic councillors, this initially rather low rate of data interpretation among researchers becomes clearer.

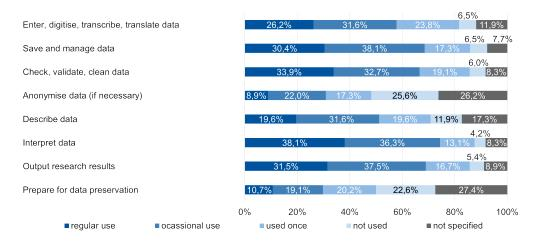


Figure 10: Data life cycle: Activities from the prepare and analyse data phase

378 This leads to the next conclusion this paper draws:

3. RDM-related tasks, that are not directly part of the everyday research activity (like determining copyrights) are much less likely to be carried out than those who are mandatory to receive results from data, such as transcribing, preparing, interpreting or validating data.

380 4.3 Data Sharing with Third Parties

Another set of questions asked about the willingness to share research data with third parties and the reuse of third party research data. This set of questions however seems to be inappropriately specified, as the results are inconsistent. One participant gave feedback on this topic:

- "The questions [regarding sharing research data with third parties] are flawed, as the attitude towards any third party is different than within the institute or a network."
- 386 Anticipating focus group interviews that took place months after the survey with different
- participants, it can be said that this definition of "third parties" harshly varies in the understanding
- of researchers. The questions in this survey aimed towards the interpretation of third parties as
- 389 "not related to the research project in any way". This however seems to be misinterpreted by
- 390 some of the participants. The questions that asked for the data life cycle, specifically the ones for
- the sharing data phase, show, that 57,2% shared data at least once, which was shown in figure 9.
- When asked for the actual possibility for third parties to access one's own research data, this
- value raises to 65,5%. This can be explained in two ways:
- 1. The additional 8,3% of interviewees did not specify an answer in the corresponding question set at the data life cycle section of the survey.
- 2. The surveyed researchers interpreted the expression "third party" as "involved in the actual research project, but not part of the own institute".
- 398 It can not be clarified, which of the two apply in this case.
- It has to be noted, that, although the expression "third parties" is used in the "Guidelines for
- Safeguarding Good Research Practice", it is never specified in the document itself [39].

401 4.4 Usage of RDM Tools and Services

- 402 The next part of the survey focused on the tools and services used. A distinction is made between
- 403 usage and awareness of tools. In the following, the term usage refers to options "regular use"
- 404 and "occasional use". Awareness means that the tool is either "known by name" or has at least
- 405 a "one-time use". Respectively, unawareness refers to the option "unknown". The option "not
- 406 specified" is available as well.
- 407 More than 70% of all of the overall responses are the option "unknown". A further 19% are
- 408 assigned to the answer option "not specified". It has to be noted, that this distribution also
- applies, if only the answers of those are taken into consideration, who have stated to have a
- 410 high or very high self accessed RDM knowledge. In this case, 69,3% answered "unknown" and
- 20,3% answered "not specified" or did not answer the question at all. In general, the answers of
- 412 the respondents are strongly polarised. A few tools stand out due to regular use, while others are
- 413 almost completely unknown.
- 414 Literally the most prominent example is Git, with 72% awareness among respondents. Of these,
- 415 almost 30% use the tool regularly and 25% occasionally. 7% have used Git at least once, and
- 416 10% are familiar with it by name. No other tool can boast a similar level of awareness and use
- among researchers. Although mySQL is better known than Git (78.5%), it is used much less
- frequently (regularly 12% and occasionally 22.6%) and is limited to one-time use (28%).
- 419 An overview of awareness (sum of the mentions of "known by name" and all mentions of use) as
- 420 well as usage (sum of the mentions of "occasional" and "regular use") is given in the following
- 421 table 5, sorted by the proportion of respondents who state multiple use. Due to the large number

of tools surveyed, only those that are used more than once by at least 5% of the respondents are mentioned below for the sake of clarity.

Tool/Service	Category	Awareness [%]	Usage [%] ▽
Git	Data organisation	72,0	55,0
mySQL	Databases and repositories	78,6	34,5
DOI Citation Formatter	Citation	45,8	30,4
KeePass	Password help	44,6	26,8
TIB PID Competence Centre	Persistent identifiers	35,1	22,0
Microsoft Project	Collaborative work	64,3	20,4
NoSQL	Databases and repositories	42,9	14,9
TortoiseSVN	Data organisation	34,5	14,9
TortoiseGit	Data organisation	32,7	11,9
PostgreSQL	Databases and repositories	29,8	8,9
Google Dataset Search	Find research data	32,7	8,33
STD-DOI	Citation	17,3	8,33
Apache Subversion	Data organisation	23,8	7,7

Table 5: Awareness and use of tools among researchers sorted by use among respondents

- 424 As shown in table 5, of the 90 tools and services surveyed, only 13 have been used more than once
- by at least 5% of the respondents. Seven of those 13 come from the field of software development,
- i.e., they are directly or indirectly related to programming. Those can be recognised by the
- categories "Data organisation" and "Databases and repositories".
- 428 The remaining six tools/services are mainly organisational tools and services for dedicated
- 429 applications. These are two tools for citation (DOI Citation Formatter and STD-DOI), one for
- dealing with persistent identifiers (TIB PID Competence Centre), and one for finding research
- data (Google Dataset Search). Other organisational tools, but at a higher level, i.e., not for
- organising the research process but for managing related activities, are a password organiser
- 433 (KeePass) and a tool for collaborative working (Microsoft Project).

Tool/Service	Category	Awareness [%]	Usage [%] ▽
Microsoft Project	Collaborative work	88,9	45,8
mySQL	Databases and repositories	69,4	43,1
Git	Data organisation	40,3	31,9
KeePass	Password help	31,9	22,2
NoSQL	Databases and repositories	48,6	20,8
TortoiseGit	Data organisation	34,7	20,8
DOI Citation Formatter	Citation	30,6	20,8
TortoiseSVN	Data organisation	33,3	19,4
Google Dataset Search	Find research data	36,1	18,1
TIB PID Competence Centre	Persistent identifiers	26,4	15,3
PostgreSQL	Databases and repositories	37,5	13,9
Apache Subversion	Data organisation	26,4	9,7
STD-DOI	Citation	15,3	9,7
GNU Arch	Data organisation	30,6	5,6

Table 6: Awareness and use of tools among researchers who have stated to have a high or very high self accessed RDM knowledge sorted by use among respondents

When only reviewing the answers of researchers who have stated to have a high or very high self accessed RDM knowledge, a similar distribution can be observed, as shown in table 6. Here, 14 have been used more than once by at least 5% of the respondents. The same focus on software development becomes apparent with eight of the 14 listed tools related to this area.

It becomes clear, that the majority of the best-known or most-used tools have in common, that they offer solutions to researchers everyday problems (compare finding 3). What is meant is that, for example, the versioning tool Git offers a possibility to version source code, which can hardly be kept manageable without versioning. The added value of Git is known and is also passed on to other researchers, at least in the groups that have a lot to do with source code. The immediate applicability and added value are what separate those best-known and most-used tools from especially the less-used RDM tools.

Such RDM tools that should mainly accompany the research process, are virtually unknown and unused. The vast majority of respondents thus lack knowledge about suitable programs, supporting tools or services in the context of research data management. Therefore, such programs, tools or services are not used by the majority of respondents, which is another core finding of this paper:

4. Researchers lack awareness about existing solutions for RDM specific problems and therefore the knowledge and ability to use those solutions.

451 4.5 Usage of File Formats

450

452

453

454 455

456

457

458 459 The survey also asked about the frequently used file formats. 31 file formats as well as opportunities for free text answers were given. The interviewees could choose whether or not they use that file format. File formats cover the MS Office family, PDF and common image and video formats as well as formats for quantitative data and text-based formats. The later ones also contain file formats for source code such as .py or .cpp.

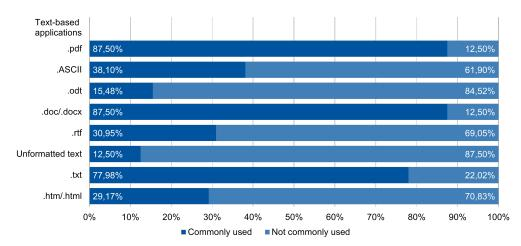


Figure 11: Common usage of text-based file formats among interviewees

When reviewing the results for file formats in text-based applications, a strong distinction between commonly used and not commonly used formats is possible (see figure 11). MS Word files (.doc or .docx), just like PDF documents, are frequently used by 87.5% of the respondents.

466

467

468

469

470

472

473

474

With 78.0%, .txt is the most frequently used format for unformatted text. Other file formats are 460

commonly used by less than most of the interviewees as shown in figure 11. 461

MS Excel files (.xls or .xlsx) are used by 87.5% of the respondents (see figure 12). Close behind 462 (86.3%) is .csv, another file format usable in Excel. Again, other file formats are much less 463 commonly used than the aforementioned, making the distinction between commonly used file 464 formats and not commonly used file formats very unambiguous.

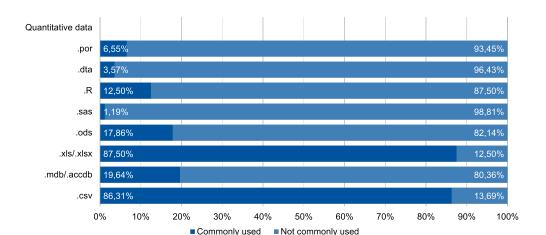


Figure 12: Common usage of file formats for quantitative data among interviewees

For media files (image, audio and video files), the spread in the answers given is not nearly as pronounced as for example quantitative data as mentioned above. However the aforementioned formats .jpg/.jpeg, .png, .mp3 and .mp4 are clearly predominant for their respective category regarding their functionality (see figure 13).

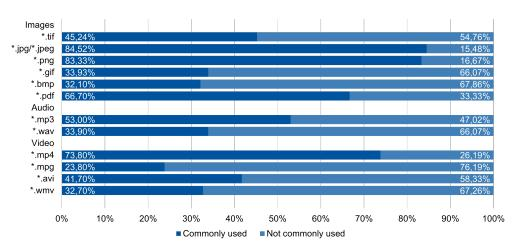


Figure 13: Common usage of file formats among interviewees

The commonality of the aforementioned file formats, which are all used frequently by more than 53% of the respondents (the least mentions refer to .mp3), is their general widespread use, familiarity and the usability that goes with it. All these formats can be opened and used on a standard Windows PC with MS Office installed, without the need for further installations. The later is a factor not to be neglected in research and industry. On the one hand, an installation of

ing.grid, 2024 19

487

488

489

490

491

492

493

494

495

496

500

501

502

503

504

505

506

507

further programmes may have to be carried out by the corresponding IT department, which is associated with personnel and time expenditure. On the other hand, depending on the file format, there are licence fees for the associated programmes. The last point in particular becomes more important if there are free or already available alternatives in the work environment.

This relation is expressed most strongly in the processing of quantitative data, e.g., table-based evaluation of data through Excel. MS Office, including Excel, is one of the standard installations on Windows PCs, as already mentioned above. Therefore, the use of .csv, .xls and .xlsx files is possible on the majority of Windows PCs; these formats are also used by 87.5% of the respondents. in contrast, the use of the .por format, which was developed by IBM for the statistical programme SPSS and is only used by 6.6% of respondents, is only possible in this very programme [40]. The licence fees (without taxes) amount to 95.53€ per month and employee [41].

For other formats in the field of quantitative data, the usage rates are hardly higher and Excelusable formats seem to be the only alternative. In contrast, only 15.5% of respondents use the .odt format, although this can also be opened and edited in licence-free, and openly available programmes.

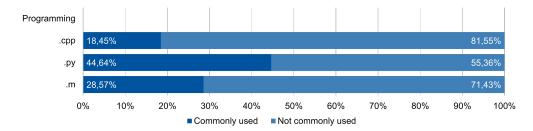


Figure 14: Common usage of file formats used in programming among interviewees

The file formats used are primarily based on the programs and tools available, as well as the usability of the formats. The usability is partly dependent on the availability of programs or their corresponding licences. It is largely unclear why specific programming languages and therefore file formats (see figure 14) are used when it comes to software development. Python, C++ or MATLAB are just a few examples of languages and environments in which software projects can be implemented. The reasons for or against an approach are not part of the survey, as the researchers should be supported in their everyday research and not forced into new directions.

The collected knowledge about the file formats used does not provide any direct recommendations for action to advance research data management. It rather shows the heterogeneous file formats that need to be taken into account when working with research data.

It has to be noted that non-proprietary file formats should be preferred over proprietary file formats due to accessibility reasons. For example, .csv formats can be read and used by a wide variety of programms including MS Excel and Python. While this is also true for .xlsx files, the period of possible usage is much more enhanced in non-proprietary formats. When .xlsx was first introduced in 2007 [42], .csv was already 35 years old, as it was introduced in 1972 [43]. A new Office update could possibly cause .xlsx files to get inaccessible and therefore less interoperable and less (re-)usable. While proprietary formats like .xlsx might offer a much wider range of functionalities, researchers have to take into consideration long time storage and

availability of their data. For this, .csv files are, as a text-based format, much more continual
 while proprietary formats can offer short term benefits. If proprietary formats are needed, a
 proper data transformation should be part of the archiving activity in RDM.

Another example of proprietary file formats limited usage is the aforementioned .por format by IBM, that will only be accessible through a special programme called SPSS that has to be rented via a licence for 95.53€ per month [40], [41].

4.6 Specifications and Support Structures

The last question set is directed at the requirements and support structures for research data management that are specified or offered by the respondent's respective institution. Those include but are not limited to RDM-Teams at universities, available tools for RDM or specific support at the researchers institute. The exact question asked was "Is there support within your organisation in the area of research data management?".

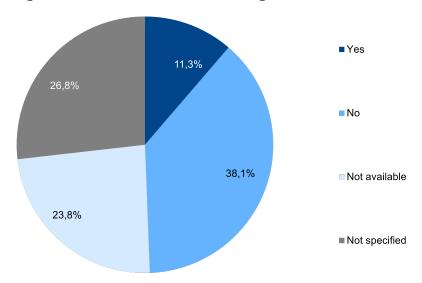


Figure 15: Usage of offered support structures at the interviewees own institution

Shown in figure 15 are the responses of researchers asked if they use offered support structures at their organisation. Only about one tenth of the surveyed researchers have used offered support structures, while almost a quarter states, that there is no support available at their institution. The survey did not include any questions asking why support structures are not used by researchers. However, there might be two reasons for this.

On the one hand, support structures are available but not known, which is relevant only for the 23,8% of researchers who claim that there are no support structures. On the other hand, that the benefit of such structures is not perceived as great enough to be worth the expense. One third of researchers who know about support structures do not use them despite having the opportunity to do so. This, in turn, might be a result of either insufficient support structures (may it be in terms of offered service, format or content) or lack of knowledge about how and why such structures could improve the interviewees research data management. The survey also asked for an evaluation of the offered support structures with the results being shown in figure 16.

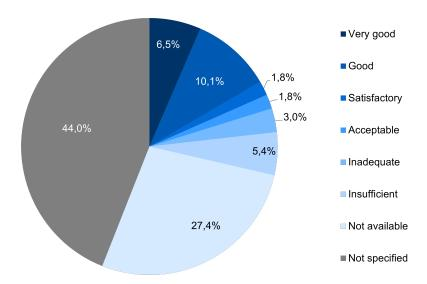


Figure 16: Evaluation of the offered support structures

Combining the data basis from figure 16 with figure 15, there are several groups of researchers to be identified, clustered by their access to and their usage of RDM support structures.

Group of researcher who has	Respondents [%]
access to RDM support and uses it.	11,3
access to RDM support and does not use it.	17,9
no access to RDM support but would like to used it.	23,8
no access to RDM support and does not criticise its absence.	23,8
not specified it.	27,6

Table 7: Groups of researchers clustered by their access to and their usage of RDM support structures

4.7 Further Open Questions

Respondents were given the opportunity to mention in further open questions possible reasons that might prevent researchers from research data management if form of free text answers. Most interesting are the answers on the question "What reasons could prevent researchers from sustainable research data management?", which 39 of the 168 interviewees (23%) answered. A detailed list of quotes of the respondents can be found in the Appendix. The effort or workload for the establishment and operation of research data management is with 16 mentions the most recognizable reason against proper RDM usage. Likewise, the lack of clear standards or guidelines for RDM is cited twelve times, closely followed by the lack of awareness of research data management among researchers (nine mentions). In further responses, this last statement is specified in that RDM is primarily perceived as an additional expense, there is no incentive to use it and no necessity for RDM is seen. The lack of necessity is mainly justified by the time-limited nature of projects and their isolation in the research environment. Other reasons for lack of RDM application are a lack of knowledge (seven mentions), the concern of data misuse or data usage without permission or citation (six mentions) and the problems with missing or complicated support structures, which five interviewees mention.

557

558

559

560

561

562

563

564

565

566

567

568

569

570

571

572

573

574

576

577

The feeling that one's own data can only be used for one's own project prevails for many. For others who consider their data to be usable, contrarily, there is a fear of data misuse. In this case the protection of one's own research is seen as more important than the provision of data within the framework of research data management. This is expressed, for example, in the following quote from one of the respondents:

"Real data, e.g. from production, is not easy to obtain. Those who have such data sets have an advantage. Therefore, data is not shared, although it would be useful to promote scientific progress and test results for reproducibility."

Many of the interviewees' statements can be condensed into the following statement (adapted in wording for the purpose of anonymisation), which was formulated by an interviewee:

"Besides the most obvious reason - lack of knowledge - I think [RDM] just meets [ignorance] by and large. One Example: For [research] I have collected publicly available data. Of course I maintain and cherish my data and go through large parts of the data life cycle, but for that I don't need thousands of tools that nobody else [in my organisation] uses. It is also likely that others will not (be able to) continue to use this data - which is why it makes sense to maintain it sustainably. It is similar with research projects. The more isolated and smaller the project is, the less sense there really is in elaborate management [...]. This is not only true for the data. Furthermore, it is unfortunately inherent in the research system that I could suffer great professional damage if I give out my data beyond a certain level. In applied research projects, the situation is certainly different, but even here I need (at least initially) a more or less exclusive use of data so that I can initially secure my livelihood. Furthermore, there are often confidentiality clauses that do not allow me to pass on the data.

575 The free-text answers allow the following conclusions to be drawn:

- The interviewees see the effort of RDM in terms of initialisation, familiarisation with it and everyday work as a reason, that prevents researchers from sustainable research data management.
 - The interviewees name the lack of clear guidance through the RDM process like guidelines, standards or processes as a reason, that prevents researchers from sustainable research data management.
 - The interviewees perceive, that RDM as a topic, does not receive enough awareness yet, which is a reason that prevents researchers from sustainable research data management.
 - 8. The interviewees see a lack of knowledge among themselves and other researchers, which is a reason that prevents researchers from sustainable research data management.
 - The interviewees consider the risk of data misuse and data usage without citation or permission as a reason that prevents researchers from sustainable research data management.
 - 10. The interviewees see the lack or quality of support structures as a reason that prevents researchers from sustainable research data management.
- Furthermore, the acceptance of the reuse of data among the respondents is limited. Thus, the

- "not-invented-here syndrome" [44] is cited by the respondents. This effect describes, that ideas
- and inventions not founded in one's own company or institute are rejected for reasons other
- than monetary ones. For example, openly available data might not be reused because it is not
- trusted as it is of other origin as the own company or institution. As a result, the subsequent use
- of existing data is omitted and additional work is done, since important data must be collected
- by the company or institution itself [44].

585 5 Discussion

- Within this paper, several conclusions could be drawn, derived from the data of the survey results.
- According to the conclusions found, the following ten hypotheses are declared:
 - There is a need for RDM knowledge among researchers in the engineering sciences, specifically for researchers of the Archetype Frank respectively amongst researchers in the field of mechanical engineering and production technology (CC41).
 - 2. While the use of Guidelines like the "Guidelines for Safeguarding Good Research Practice" tend to improve the self assessed RDM knowledge among the interviewees, it does not necessarily imply the application of RDM connected tasks.
 - 3. RDM-related tasks, that are not directly part of the everyday research activity (like determining copyrights) are much less likely to be carried out than those who are mandatory to receive results from data, such as transcribing, preparing, interpreting or validating data.
 - 4. Researchers lack awareness about existing solutions for RDM specific problems and therefore the knowledge and ability to use those solutions.
 - 5. The interviewees see the effort of RDM in terms of initialisation, familiarisation with it and everyday work as a reason, that prevents researchers from sustainable research data management.
 - 6. The interviewees name the lack of clear guidance through the RDM process like guidelines, standards or processes as a reason, that prevents researchers from sustainable research data management.
 - 7. The interviewees perceive, that research data management as a topic, does not receive enough awareness yet, which is a reason that prevents researchers from sustainable research data management.
 - 8. The interviewees see a lack of knowledge among themselves and other researchers, which is a reason, that prevents researchers from sustainable research data management.
 - The interviewees consider the risk of data misuse and data usage without citation or permission as a reason, that prevents researchers from sustainable research data management.
 - 10. The interviewees see the lack or quality of support structures as a reason, that prevents researchers from sustainable research data management.
- While these ten hypotheses do only provide a qualitative approach to the topic of RDM usage and application, the survey still provided conclusions regarding the main issues in the context
- 591 of RDM and also open the possibility to derive potential measures. In general the knowledge,

ing.grid, 2024 24

588

awareness and usage of RDM has to be fostered to enhance the management and therefore 592 FAIRness [11] of research data. To achieve this, researchers firstly need to know what to do 593 when starting managing research data (see hypotheses 4., 5. & 8.). An appropriate approach 594 has to be handed to them with a clear entry point and a structured and adaptable process has to 595 be defined (see hypothesis 6.). When questions occur, those have to be answered right away 596 (see hypotheses 5. & 10.). Also, training materials to the very topic of the question have to be 597 provided and suitable tools have to be introduced (see hypotheses 1. & 4.). Those materials 598 should be light-weight and focused on applicability. Light-weight in this context means, that 599 the informations provided should only focus on the very specific problem of the researcher. A 600 huge amount of additional and unapplicable instructions will compromise the will of researchers 601 to use RDM and in the worst case cause frustration. The process of RDM has to be embedded 602 within everyday research (see hypothesis 3.). 603

Incentivation for RDM usage needs to be provided, as the requirements, of for example the DFG, are not sufficient to enhance the application of RDM (see hypothesis 2.). Also, the awareness for RDM has to be broadened (see hypothesis 7.). Suitable measures could be the requirements of RDM in connection with dissertations or bachelor/master thesis.

Opposing to the incentivation is the fear of data misuse or missing citations of the own work (see hypothesis 9.). This could be addressed by the possibility of storing data in closed repositories and clear instructions of how data can be made publicly available in a way that it is unambiguously recognisable who the author is and to whom the data belongs. Access management and licensing has therefore to be taken into consideration, granting the possibility of a controlled reuse of data.

To conclude this paper, a comparison of the hypotheses to the findings of the literature review shall be given, orderd by the number of hypotheses listed above. This comparison is drawn to different disciplines and countries than the scope of this survey. Yet there are some similarities and common challenges that form a reoccurring pattern in the nature of RDM.

For instance, hypothesis 1 is supported by several papers. The "lack of trainers in RDM practices" [17], "lack of knowledge/training" [30], a lack of "data sharing skills" [28], or the need of training as stated by Elsayed and Saleh [26] is represented in many papers. The only contradiction found in literature by Costanzo et al. states, that "Lack of RDM Knowledge [is a] low barrier" [18].

Hypothesis 2 is also supported by the literature, as a "lack of institutional understanding and awareness of the […] expectations" [18]. Additionally, Wilms et al. point out, that the "requirement to comply with possible guidelines" [20] is not enough incentive for researchers to adhere to a good RDM practice.

The third hypothesis is not supported by any findings in the literature. Therefore, this hypothesis could benefit from a revision in the future. However, Palsdottir states that RDM "is not a normal practice" in the researchers work [22]. Still, the reasons for the usage of tools should be clarified.

628 The hypothesis can not be supported by literature but is still a finding of this paper.

While Björnmalm et al. see the problem in too many generic RDM tools and yet too few specific ones [17], Israel et al. state that "respondents continue to rely on personal or instrument-related paper laboratory notebooks" [23] instead of electronic laboratory notebooks. While there are plenty of tools available for RDM activities both generic and specific [23], the "lack of

651

652

654

655

657

658

659

660

661

662

663

664

knowledge" [30] about these tools can be seen as the actual challenge RDM is facing in this 633 context. This also supports hypothesis 4. 634

The statements of the respondents of this paper which led to hypothesis 5 are also represented 635 within the literature. RDM is seen as "a significant burden" [19] as "the amount of time it takes" 636 [30] is a "perceived increased workload" [20] connected to RDM, opposing a "lack of resources 637 (time, budget, personnel etc.)" [18]. 638

Connected to the effort required for RDM, the lack of guidance (hypothesis 6) is found both in 639 the answers of this survey as well as the literature. Björnmalm et al. found a lack of "specific 640 instructions (or links to relevant guidelines)" [17], which is supported by the statement of 641 Costanzo et al. regarding the "lack of institutional understanding and awareness of the Tri-642 Agency expectations" [18] as well as the findings of Borghi and van Gulick, that there is missing 643 guidance through "lack of best practices" [30]. The "large number of tools and methods" [23] 644 and "complexity in data structures [,] formats [and] documentation" [23] is a challenge yet to 645 be faced. As "processes are not yet clearly defined, let alone standardized" [29] "researchers 646 needed assistance" [29] in RDM, which is also supported by [22]. Additionally, "establishing 647 [...] guidelines" can improve RDM [24]. 648

Many papers also address hypothesis 7, however some support it while others oppose it. While Björnmalm et al. see "too few incentives for researchers that reward and incentivise imple-650 mentation of RDM practices into everyday workflow" [17], Wilms et al. see that the "overall acceptance of RDM policies is low" [20]. According to Austin et al. there is a "need to demonstrate to researchers the value of data management" [19]. The same statement is formulated by 653 Borghi and van Gulick, as the point out, that the importance of RDM is not commonly known [30]. These four statements support hypothesis 7. Israel et al. point out that "making data FAIR needs to start most importantly, awareness" [23], also supporting hypothesis 4 to some 656 extend. However, Vilar and Zabukovec oppose these theories, stating that researchers are rather convinced by RDM [21]. Ortloff et al. also argue in their spotlight investigation that "most of the partners are strongly aware of the benefits provided" [24] by RDM. The incentivation of RDM as, for example, brought up by Borghi and van Gulick has to be addressed by funding organisations, universities and institutions. However, it is not part of this paper, as the focus lies on the researchers perspective on RDM in engineering. Still, the topic of incentives has to be considered from all sides, from making funding dependent on concrete RDM practices to the demanded RDM in the context of a dissertation.

665 While hypothesis 8 is nor directly supported or opposed by the literature, it is to some extend a consequence from hypotheses 1 and 4. Pilsdottir states the "limited knowledge" and that RDM 666 "is not a normal practice" as well as an "urgent need to increase the researcher's knowledge 667 and understanding of the importance of data management" [22]. However, it can neither be 668 contradicted nor be proven that the lack of knowledge hinders the application of RDM. Therefore 669 hypothesis 8 is formulated in a way that it represents the finding of this survey. The lack of 670 knowledge has been stated several times, both in this survey and the literature. A plausible 671 outcome might be the hindering of (sustainable) RDM. 672

The ninth hypothesis is addressed by five papers. Austin et al. state, that more than half of the 673 involved partners in the projects rejected data sharing [19]. This is mostly based on the "concerns

ing.grid, 2024 26

- regarding IP protection" [24] respectively "intellectual property rights" [27] and the "fear of losing control" [20]. "partner's consent for publication was the biggest hurdle" [29].
- 677 Lastly, hypothesis 10 is to some extend supported by some papers. Elsayed and Saleh see a
- 678 need for support [26] as well as [22], while Björnmalm et al. see a lack of "support at a faculty
- level" [17], similar to the "lack of availability of support materials" [18] stated by Costanzo
- et al. Wuchner et al. also see a need for support but on a more immediate level. While the
- aforementioned papers focus on generic support, Wuchner et al. see a direct assistance needed
- 682 for "data publications especially FAIR ones [because they are] are a major challenge for
- researchers" [29]. This last statement excluded, all papers revolve around the lack of support,
- 684 which is partially true, but might also be a consequence of the lack of knowledge and awareness,
- as stated in hypotheses 1, 4 and 8.

686 6 Summary and Outlook

- This paper has shown the results of a survey that took place from October to December 2020.
- 688 168 researchers were interviewed and the results were derived from their answers to the 216
- 689 questions within the survey. Main topics of the survey as well as (sub)sections within this paper
- 690 were "RDM Knowledge and Perceived Relevance of RDM", "Application of RDM Related
- 691 Tasks", "Data Sharing with Third Parties", "Usage of RDM Tools and Services", "Usage of File
- 692 Formats", "Specifications and Support Structures" and responses to "Further Open Questions".
- 693 As a key result, it can be determined that researchers in engineering sciences need guidance and
- 694 support regarding RDM in their everyday research. This results from the main reasons against
- 695 RDM, namely missing knowledge about guidelines, tools and support in RDM as well as the
- additional effort connected to it. This guidance should be provided in form of use case related
- 697 processes that integrate into the everyday research and support researcher with knowledge and
- 698 tool support when it is needed.
- 699 Future research could further elaborate on RDM requirements of researchers, the integration of
- 700 RDM into everyday research and the general feasibility and practices resulting from these. The
- 701 applicability and usability of RDM should be fostered to facilitate the needed cultural change in
- 702 engineering sciences.
- 703 Additionally, the authors would like to point out, that a complete statistical analysis of the linked
- 704 data could result in further findings. The linked data is specifically intended to be reused.

705 7 Appendix

- 706 Below quotes of the interviewees can be found, when they were asked "What reasons could
- 707 prevent researchers from sustainable research data management?". The statements are split up
- 708 into the following categories:
- **709** Effort
- Guidelines and Standards
- General Acceptance, Discipline and Awareness of RDM
- RDM Knowledge
- Data Misuse and Permissions
- Support Structures
- Longer Statements
- 716 Some statements contained content that would fit into multiple of these categories. Such state-
- 717 ments were split into two or more parts and listed in the corresponding category if the meaning
- 718 was untouched by such a split. If a concrete distinction between two parts can not be made within
- one statement, the quote will be listed in multiple categories.

720 7.1 Effort

- One of the main concerns of the interviewed researcher is the effort connected to RDM. 16 of the
- 722 39 free-text answers mentioned the effort or time expenditure as a reason to not manage research
- 723 data.
- "Time-limited projects that one works on alone. Sustainable and systematic data storage
- 725 usually **only additional effort.**"
- "Time required for upkeep"
- "Much too elaborate, no predefined structures. Clear specifications must be applicable
- 728 and clear"
- "Time expenditure"
- 730 "Effort"
- "Effort during set-up"
- 732 "Lack of time"
- "Effort and time"
- "Additional effort is considered too high regardless of the desire for implementation.
- Familiarisation with formats is too time-consuming, as step-by-step introduction along
- 736 the daily work routine is not available."
- * "Too much effort"
- "High organisational and training costs with low capacities"

- "Too complicated, no infrastructure, no advice, no support, importance is not rewarded"
- "Increased documentation effort, restrictions in the use of file formats and systems for data storage"
- "lack of processes lack of contact persons time expenditure / "inertia" -> initially
 no direct benefit for the person who has to do RDM lack of IT infrastructure lack of
 know-how regarding data migration, data security, data representation, etc."
- "Sustainable RDM takes time and goes beyond use in own promotion joint effort needed."
- "Ignorance and worrylessness, **additional effort if there are no clear rules** from the beginning"
- "Extensive/varied software to support lack of standardisation? Lack of knowledge? High effort in the life cycle (pre-planning, ..., archiving)"

750 7.2 Guidelines and Standards

- The following twelve quotes make statements about guidelines and standards not being sufficient or too ambiguous.
- "Lack of awareness, no existing or communicated guidelines"
- "**Ambiguities** in the specifications"
- "Ignorance and worrylessness, **additional effort if there are no clear rules** from the beginning"
- "Much too elaborate, no predefined structures. Clear specifications must be applicable
 and clear"
- "The **lack of time** to deal with new formats/tools and to carry out extensive data preparation."
- "Missing or not concrete specifications."
- "Researchers are not aware of what proper research data management should look like."
- "No information culture regarding RDM exists. Framework conditions are completely unknown"
- "Lack of knowledge. Non-existent guidelines in the organisation"
- "Too complicated, no infrastructure, no advice, no support, importance is not rewarded"
- "lack of processes lack of contact persons time expenditure / "inertia" -> initially
 no direct benefit for the person who has to do RDM lack of IT infrastructure lack of
 know-how regarding data migration, data security, data representation, etc."
- "Extensive/varied software to support lack of standardisation? Lack of knowledge? -High effort in the life cycle (pre-planning, ..., archiving)"

772 7.3 General Acceptance, Discipline and Awareness of RDM

- 773 Nine researchers referred to general acceptance of RDM as well as discipline and awareness
- 774 issues.
- "Own evaluations paired with expertise"
- "Lack of awareness. Silo thinking"
- "No sense of necessity"
- "Negligence, workload, ignorance, too much variety of options"
- "Benefits not always easily recognisable for others"
- "Meaning-making. Knowledge of the tools"
- "No more recognisable added value in relation to the effort involved in familiarisation
 when it also works with self-structured Excel files."
- "In my opinion, it is much more important that the generated data can also be reproduced by third parties. Therefore, for me, providing the code in conjunction with a sandbox environment is much more important than the data itself."
- "Agreement on duration of employment/project duration. A large part of the data is only generated towards the end of the project duration/employment contract period, as the experimental facilities must first be set up and put into operation. And: Lack of state positions/permanent positions and high additional workload due to teaching/relocation"

790 7.4 RDM Knowledge

- 791 Seven quotes addressing RDM knowledge issues are listed below.
- "Too little own expertise and too much effort for familiarisation. Offers and tools not sufficiently known Especially the technological progress: Often standard software from 10 years ago no longer runs on new operating systems, media for persistent storage lose their functionality in the medium term, necessary software and the knowledge to use this software could no longer be available after a few years."
- "There are many tools but too little experience to choose the appropriate ones."
- "Excessive number of tools. No clear place to save."
- "No information culture regarding RDM exists. Framework conditions are completely unknown"
- "Lack of knowledge. Non-existent guidelines in the organisation"
- "Extensive/varied software to support lack of standardisation? Lack of knowledge? -High effort in the life cycle (pre-planning, ..., archiving)"
- "lack of processes lack of contact persons time expenditure / "inertia" -> initially
 no direct benefit for the person who has to do RDM lack of IT infrastructure lack of
 know-how regarding data migration, data security, data representation, etc."

807 7.5 Data Misuse and Permissions

- Another concern of researchers is the fear of data misuse or data usage without permission or citation, mentioned six times.
- "Protection of own research, as not everything has been published yet"
- "Fear of data misuse (publication without naming the source or similar)"
- "Fear for data sovereignty"
- "Data loss, violation of DFG rules"
- "Fear that third parties could overtake you in your own research. Worry that one's own data has not been collected or analysed cleanly enough. (But hey, others only boil with water too)"
- "Real data, e.g. from production, is not easy to obtain. Those who have such data sets have an advantage. Therefore, data is not shared, although it would make sense to do so in order to promote scientific progress and check results for reproducibility."

820 7.6 Support Structures

- Last but not least, five of the quotes contain comments on support structures etc. and what reasons against RDM are connected to those.
- "There is little support [at my institute]. **Training and education on tools and possibilities**would be particularly useful, as would an institute-wide standard. Solutions for individual
 projects are currently failing due to the IT department and the administration. (Topic
 licences, accesses, installations)"
- "Much too elaborate, no predefined structures. Clear guidelines must be applicable and clear"
- "Non-existent or awkward to use infrastructure."
- "Too complicated, no infrastructure, no advice, no support, importance is not rewarded"
- "lack of processes lack of contact persons time expenditure / "inertia" -> initially
 no direct benefit for the person who has to do RDM lack of IT infrastructure lack of
 know-how regarding data migration, data security, data representation, etc."

834 7.7 Longer Statements

- As wrap up, two rather long statements that address multiple of the topics listed above may be cited:
- "Lack of tool support. **Unclear what "research data" comprises.** The DFG definition is very broad and thus not very clear. Classically, it was measurement and observation data, interview data and the like. In the meantime - and this is also well reflected in some of the questions in this survey - the term encompasses practically every piece of information that a researcher comes across in his or her life. But this is difficult, because then everyone (if one takes the principle of assignability

of ideas strictly seriously) would have to keep a complete documentation of all conversations, impressions, experiences in the professional and private environment, because it cannot be ruled out that a remark made by a third party during small talk, remembered by chance weeks later, provides the decisive push to get ahead with a problem in a completely different context. Lack of awareness - It is now common knowledge that primary data must be kept secure. What primary data is is more of a question, especially in disciplines that are more constructive and less observational/measuring. Not only in data management, but also there: "Not invented here" syndrome (especially in software-heavy projects a widespread nuisance, partly forced by too tight copyright / too tight patent protection)."

"Apart from the most obvious reason - lack of knowledge - I believe that it simply encounters a lot of irrelevance in various fields on the whole. Ex: I collected publicly available data for my dissertation. Of course I maintain and care for my data and go through large parts of the data life cycle, but for that I don't need thousands of tools that no one else at the [institute] uses. Also, others will probably not (be able to) continue to use this data - this then also results in the meaningfulness of sustainable maintenance. It is similar with research projects. The more isolated and smaller the project, the less sense there really is in complex management around it. This does not only apply to the data. Moreover, it is unfortunately inherent in the research system that I could suffer great professional damage if I give out my data beyond a certain level. In applied research projects, the situation is certainly different, but here, too, I need (at least initially) a more or less exclusive use of data so that I can initially secure my livelihood. Furthermore, there are often confidentiality clauses that do not allow me to pass on the data."

867 8 Acknowledgements

- 868 The authors would like to thank the Federal Government and the Heads of Government of the
- Länder, as well as the Joint Science Conference (GWK), for their funding and support within the
- 870 framework of the NFDI4Ing consortium. Funded by the German Research Foundation (DFG) -
- 871 project number 442146713 [39].

872 9 Roles and contributions

- 873 Tobias Hamann: Conceptualization and Methodology of the survey evaluation, Writing
- 874 Amelie Metzmacher: Conceptualization, Methodology and Execution of the survey
- **Patrick Mund:** Conceptualization and Methodology of the survey
- 876 Marcos Alexandre Galdino: Writing Review
- 877 Anas Abdelrazeq: Writing Review
- **Robert Schmitt:** Idea, Supervision, Funding acquisition

879 References

- Statista IDC. "Volume of data/information created, captured, copied, and consumed worldwide from 2010 to 2020, with forecasts from 2021 to 2025 (in zettabytes)." (2021), [Online]. Available: https://www.statista.com/statistics/871513/worldwide -data-created/ (visited on 03/15/2023).
- 884 [2] G. Bell, T. Hey, and A. Szalay, "Computer science. beyond the data deluge," eng, *Science*885 (*New York*, *N.Y.*), vol. 323, no. 5919, pp. 1297–1298, 2009, Journal Article. DOI: 10.112
 886 6/science.1170411. eprint: 19265007.
- 887 [3] T. Hey and A. Trefethen, *The data deluge: An e-science perspective*, Mar. 11, 2003. DOI: 10.1002/0470867167.ch36.
- D. Williams and H. Tang, Data quality management for industry 4.0: A survey. 2020. [Online]. Available: https://search.proquest.com/openview/f7aaf15f64ccb03285 2e4edbd1ad16c9/1?pq-origsite=gscholar&cbl=25782 (visited on 03/15/2023).
- Y. Roh, G. Heo, and S. E. Whang, "A survey on data collection for machine learning: A big data ai integration perspective," *IEEE Transactions on Knowledge and Data Engineering*, vol. 33, no. 4, pp. 1328–1347, 2021, ISSN: 1041-4347. DOI: 10.1109/TKDE.2019.294
 6162.
- J.-M. Rodriguez, "Aktuelle softwareplattformen für forschungsdatenrepositorien auf dem prüfstand," *ABI Technik*, vol. 39, no. 1, pp. 23–25, 2019, ISSN: 0720-6763. DOI: 10.151
 5/abitech-2019-1004.
- E. Böker. "Was ist forschungsdatenmanagement? | informieren und planen | themen | forschungsdaten und forschungsdatenmanagement." de. (2023), [Online]. Available: https://forschungsdaten.info/themen/informieren-und-planen/was-ist-forschungsdatenmanagement/ (visited on 02/15/2023).
- 903 [8] forschungsdaten.info. "Glossar | praxis kompakt | forschungsdaten und forschungsdaten-904 management." de. (2023), [Online]. Available: https://forschungsdaten.info/pra 905 xis-kompakt/glossar/#c269821 (visited on 02/15/2023).
- 906 [9] R. H. Schmitt, V. Anthofer, S. Auer, et al., Nfdi4ing the national research data infras-907 tructure for engineering sciences, 2020. DOI: 10.5281/ZENOD0.4015201.
- 908 [10] NFDI4Ing. "Community clusters nfdi4ing." (2022), [Online]. Available: https://nfd 909 i4ing.de/about-us/community-clusters/ (visited on 03/14/2023).
- 910 [11] M. D. Wilkinson, M. Dumontier, I. J. J. Aalbersberg, *et al.*, "The fair guiding principles for scientific data management and stewardship," eng, *Scientific Data*, vol. 3, no. 1, p. 160 018, 2016, Journal Article, ISSN: 2052-4463. DOI: 10.1038/sdata.2016.18. eprint: 26978244.
- T. Todorova, M. Garvanova, M. Peteva, and V. Avramova, "Comparative findings from data
 literacy survey in three bulgarian universities," in *EDULEARN19 Proceedings*, L. Gómez
 Chova, A. López Martínez, and I. Candel Torres, Eds., ser. EDULEARN Proceedings,
 IATED, 2019, pp. 932–940. DOI: 10.21125/edulearn.2019.0304.

- 918 [13] ing.grid. "Focus and scope." (2023), [Online]. Available: https://www.inggrid.org 919 /site/focusandscope/ (visited on 12/20/2023).
- 920 [14] BausteineFDM. "Über die zeitschrift | bausteine forschungsdatenmanagement." (2023), 921 [Online]. Available: https://bausteine-fdm.de/about (visited on 12/20/2023).
- European Organization for Nuclear Research and OpenAIRE, *Zenodo*, en, 2013. DOI:
 10.25495/7gxk-rd71.
- 924 [16] European Organization for Nuclear Research and OpenAIRE. "Search results." (2023), 925 [Online]. Available: https://zenodo.org/search?q=research%5C%20data%5C%20 926 management&l=list&p=1&s=10&sort=bestmatch (visited on 12/20/2023).
- Mattias Björnmalm, Federica Cappelluti, Alastair Dunning, et al., Advancing research data
 management in universities of science and technology, 2020. DOI: 10.5281/ZENOD0.36
 65372.
- [18] L. Costanzo and A. Cooper, Setting the foundations for stronger partnerships and collaborations for developing institutional rdm strategies in canada, 2023. DOI: 10.5281
 /ZENODO.8010869.
- 933 [19] T. Austin, K. Bei, T. Efthymiadis, and E. Koumoulos, "Lessons learnt from engineering science projects participating in the horizon 2020 open research data pilot," *Data*, vol. 6, no. 9, p. 96, 2021. DOI: 10.3390/data6090096.
- K. L. Wilms, S. Stieglitz, B. Ross, and C. Meske, "A value-based perspective on supporting and hindering factors for research data management," *International Journal of Information Management*, vol. 54, p. 102 174, 2020, ISSN: 02684012. DOI: 10.1016/j.ijinfomgt .2020.102174.
- 940 [21] P. Vilar and V. Zabukovec, "Research data management and research data literacy in 941 slovenian science," *Journal of Documentation*, vol. 75, no. 1, pp. 24–43, 2019, ISSN: 942 0022-0418. DOI: 10.1108/JD-03-2018-0042.
- 943 [22] A. Palsdottir, "Data literacy and management of research data a prerequisite for the 944 sharing of research data," *Aslib Journal of Information Management*, vol. 73, no. 2, 945 pp. 322–341, 2021, ISSN: 2050-3806. DOI: 10.1108/AJIM-04-2020-0110.
- 946 [23] H. Israel and M. M. Becker, "What does data stewardship mean in physics?," 2023. DOI: 10.17192/bfdm.2023.2.8570.
- D. Ortloff, S. Anger, and M. Schellenberger, "An empirical study of the state of research data management in the semiconductor manufacturing industry: An analysis of industry and research institutions in the idev4.0 project: Ing.grid preprint," vol. 2023, 2023. [Online].

 Available: https://preprints.inggrid.org/repository/view/19/ (visited on 10/20/2023).
- 953 [25] A. M. Elsayed and E. I. Saleh, "Research data management and sharing among researchers 954 in arab universities: An exploratory study," *IFLA Journal*, vol. 44, no. 4, pp. 281–299, 955 2018, ISSN: 0340-0352. DOI: 10.1177/0340035218785196.
- J. Kaari, "Researchers at arab universities hold positive views on research data management and data sharing," *Evidence Based Library and Information Practice*, vol. 15, no. 2, pp. 168–170, 2020. DOI: 10.18438/eblip29746.

- M. Cheung, Data culture in canada: Perceptions and practice across the disciplines, 2021.
 DOI: 10.5281/ZENOD0.6760995.
- 961 [28] W. D. Chawinga and S. Zinn, "Global perspectives of research data sharing: A systematic literature review," *Library & Information Science Research*, vol. 41, no. 2, pp. 109–122, 2019, ISSN: 07408188. DOI: 10.1016/j.lisr.2019.04.004.
- A. Wuchner, M. Robrecht, P. Kehl, and H. R. Schmitt, "Challenges in publishing research data a fraunhofer case study: Ing.grid preprint," 2023. [Online]. Available: https://preprints.inggrid.org/repository/view/20/ (visited on 10/31/2023).
- J. A. Borghi and A. E. van Gulick, "Data management and sharing in neuroimaging:
 Practices and perceptions of mri researchers," *PloS one*, vol. 13, no. 7, e0200562, 2018.
 DOI: 10.1371/journal.pone.0200562.
- 970 [31] WGP. "Über uns wgp." (2022), [Online]. Available: https://wgp.de/de/ueber-uns/ 971 (visited on 01/02/2023).
- 972 [32] WiGeP. "Über uns wigep wissenschaftliche gesellschaft für produktentwicklung." 973 (2022), [Online]. Available: https://wigep.de/wigep/#wigep (visited on 01/02/2023).
- 974 [33] Fraunhofer. "Fraunhofer-verbund produktion." Copyright: Copyright. (2022), [Online].

 475 Available: https://www.produktion.fraunhofer.de/ (visited on 01/02/2023).
- E. Internet of Production. ""the world becomes a lab" die vision des iop rwth aachen university exzellenzcluster internet of production deutsch." (2022), [Online]. Available: https://www.iop.rwth-aachen.de/cms/Produktionstechnik/Das-Exzellenz cluster/~rgqb/Leitbild/ (visited on 01/02/2023).
- forschungsdaten.info. "Datenlebenszyklus | informieren und planen | themen | forschungsdaten und forschungsdatenmanagement." de. (2022), [Online]. Available: https://forschungsdaten.info/themen/informieren-und-planen/datenlebenszyklus/ (visited on 11/29/2022).
- 984 [36] D. Bertram, *Likert Scales*. 2455 Teller Road, Thousand Oaks California 91320 United States: SAGE Publications, Inc, 2007. DOI: 10.4135/9781412994248.n322.
- 986 [37] Deutsche Forschungsgemeinschaft, "Guidelines for safeguarding good research practice. 987 code of conduct," de, 2022, DOI: 10.5281/ZENOD0.6472827.
- L. Fahrmeir, C. Heumann, R. Künstler, I. Pigeot, and G. Tutz, *Statistik*, *Der Weg zur Datenanalyse* (Springer-Lehrbuch), ger, 8., überarbeitete und ergänzte Auflage. Berlin and Heidelberg: Springer Spektrum, 2016, 581 pp., Fahrmeir, Ludwig (VerfasserIn) Heumann, Christian (VerfasserIn) Künstler, Rita (VerfasserIn) Pigeot, Iris (VerfasserIn) Tutz, Gerhard (VerfasserIn), ISBN: 978-3-662-50371-3. DOI: 10.1007/978-3-662-50372-0.
- 993 [39] DFG. "Dfg gepris nfdi4ing national research data infrastructure for engineering 994 services." (2022), [Online]. Available: https://gepris.dfg.de/gepris/projekt/4 995 42146713?language=en (visited on 11/29/2022).
- 996 [40] fileinfo.com. "Spss portable file." (2011), [Online]. Available: https://fileinfo.com 997 /extension/por (visited on 01/19/2023).
- ibm.com. "Spss statistics, Preis." (2023), [Online]. Available: https://www.ibm.com/de-de/products/spss-statistics/pricing (visited on 01/19/2023).

- [42] M. Dodge and C. Stinson, Microsoft Office Excel 2007 inside out (Inside out), eng, in
 collab. with C. Stinson. Redmond, WA: Microsoft Press, 2007, 1056 pp., Dodge, Mark
 (VerfasserIn) Stinson, Craig (MitwirkendeR), ISBN: 9780735623217. [Online]. Available:
 https://learning.oreilly.com/library/view/-/9780735623217/?ar.
- IBM, Ibm fortran program products for os and the cms compo'nent of vm/370 general information, Gc28-6884-0, 1972. [Online]. Available: http://bitsavers.trailing-edge.com/pdf/ibm/370/fortran/GC28-6884-0_IBM_FORTRAN_Program_Produc ts_for_OS_and_CMS_General_Information_Jul72.pdf (visited on 03/09/2023).
- 1008 [44] H. Mehrwald, *Das 'Not Invented Here,-Syndrom in Forschung und Entwicklung*. Wiesbaden: Deutscher Universitätsverlag, 1999, ISBN: 978-3-8244-0483-4. DOI: 10.1007/9
 1010 78-3-663-08337-5.